
## 100 Hymns for Violin and Guitar: A Comprehensive Guide to Inspiring Melodies

The violin and guitar are two of the most versatile and expressive musical instruments. When combined, they create a rich and evocative sound that is perfect for playing hymns. Hymns are songs of praise and worship that have been sung for centuries, and they continue to be a popular form of music for both religious and secular occasions.



#### 100 Hymns for Violin and Guitar by Allison Gilbert

****		4.5 out of 5
Language	;	English
File size	;	26422 KB
Print length	:	32 pages
Screen Reader	:	Supported
Paperback	:	24 pages
Item Weight	:	2.88 ounces
Dimensions	:	8.5 x 0.06 x 11 inches



There are many different ways to arrange hymns for violin and guitar. Some arrangements are simple and straightforward, while others are more complex and elaborate. No matter what your skill level, you are sure to find an arrangement that you can enjoy playing.

#### 100 Hymns for Violin and Guitar

The following is a list of 100 hymns that have been arranged for violin and guitar. This list includes some of the most popular and well-known hymns, as well as some lesser-known gems.

- Abide with Me
- All Creatures of Our God and King
- Amazing Grace
- Be Thou My Vision
- Blessed Assurance
- Christ the Lord Is Risen Today
- Come, Thou Fount of Every Blessing
- Crown Him with Many Crowns
- Fairest Lord Jesus
- For All the Saints
- Give Me Jesus
- God of Grace and God of Glory
- Great Is Thy Faithfulness
- Guide Me, O Thou Great Jehovah
- He Leadeth Me
- Holy, Holy, Holy
- How Great Thou Art
- I Am a Child of God
- I Know That My Redeemer Lives
- In Christ Alone

- It Is Well with My Soul
- Jesus Loves Me
- Jesus Paid It All
- Lead Me to Calvary
- Let Us Break Bread Together
- Love Divine, All Loves Excelling
- Majesty
- My Faith Has Found a Resting Place
- Nearer, My God, to Thee
- O Come, All Ye Faithful
- O God, Our Help in Ages Past
- O Holy Night
- Once to Every Man and Nation
- Praise God, from Whom All Blessings Flow
- Rock of Ages
- Savior, Like a Shepherd Lead Us
- Softly and Tenderly
- Standing on the Promises
- Take My Life and Let It Be
- The Church's One Foundation

- The Old Rugged Cross
- The Power of the Cross
- The Solid Rock
- To God Be the Glory
- Trust and Obey
- Turn Your Eyes upon Jesus
- Victory in Jesus
- We Are Climbing Jacob's Ladder
- We Gather Together
- We Shall Overcome
- What a Friend We Have in Jesus
- When I Survey the Wondrous Cross
- Whiter Than Snow
- Wonderful Grace of Jesus
- You Are My All in All

#### How to Choose the Right Hymns for Violin and Guitar

When choosing hymns to play on violin and guitar, there are several factors to consider. First, you need to think about the skill level of the musicians. If you are a beginner, you will want to choose hymns that are relatively simple to play. As you progress, you can begin to tackle more challenging hymns. Another factor to consider is the type of occasion. If you are playing for a religious service, you will want to choose hymns that are appropriate for that setting. If you are playing for a secular occasion, you can choose hymns that are more upbeat and lively.


Finally, you need to think about your own personal preferences. What hymns do you enjoy playing the most? What hymns do you feel a connection to? Once you have considered these factors, you can begin to choose the hymns that you want to play.

#### How to Play Hymns on Violin and Guitar

Once you have chosen the hymns that you want to play, you need to learn how to play them on violin and guitar. There are many different resources available to help you learn, including books, online tutorials, and private lessons.

If you are a beginner, you may want to start by learning some basic violin and guitar chords. Once you have mastered the basics, you can begin to learn how to play hymns. There are many different ways to play hymns on violin and guitar. Some people prefer to play the melody on the violin and the chords on the guitar. Others prefer to play the harmony on the violin and the melody on the guitar.


Ultimately, the best way to learn how to play hymns on violin and guitar is to practice. The more you practice, the better you will become at playing them. With a little practice, you will be able to play beautiful hymns that will inspire and uplift your listeners. Hymns are a beautiful and powerful way to express your faith. Playing hymns on violin and guitar is a great way to share your love of music with others. With a little practice, you can learn to play hymns that will inspire and uplift your listeners.



100 Hymns for Violin and Guitar by Allison Gilbert


****		4.5 out of 5
Language	;	English
File size	;	26422 KB
Print length	:	32 pages
Screen Reader	:	Supported
Paperback	;	24 pages
Item Weight	;	2.88 ounces
Dimensions	;	8.5 x 0.06 x 11 inches

DOWNLOAD E-BOOK 🗾



# Embracing Now: Embark on a Mindfulness Journey for a Fulfilling Future

In a world characterized by constant distraction, stress, and anxiety, mindfulness has emerged as a beacon of hope for those seeking inner...



### 100 Hymns for Violin and Guitar: A Comprehensive Guide to Inspiring Melodies

The violin and guitar are two of the most versatile and expressive musical instruments. When combined, they create a rich and evocative sound that is...